




HEALTHY, STRONG AND RESILIENT PEOPLE AND CONNECTED COMMUNITIES

TABLE OF CONTENTS

	Mayor's foreword	4
1.	Executive summary	5
2.	Recognising Aboriginal people	6
3.	Our planning model and frameworks for improving health and wellbeing	7
4 .	Community engagement and partnerships	9
5.	Monitoring and evaluation	11
6.	A snapshot of Darebin's Health and Wellbeing	12
7.	Our four goals - indicators, strategies, outcomes and actions	16
	Goal 1: Create equitable, healthy and sustainable neighbourhoods	18
	Goal 2: Create lifelong learning, educational and employment opportunities for all Darebin people	22
	Goal 3: Improve the emotional and social wellbeing of all Darebin people	25
	Goal 4: Improve the physical health of all Darebin people	29
8.	Appendices	33
	Appendix 1: Darebin's Health and Wellbeing - data and indicators	33



MAYOR'S FOREWORD



Developing a Health and Wellbeing Plan every four years is one of the most important strategic pieces of work we undertake as a Council - recognising that everything we do should promote conditions in which people can live healthy lives.

We know that health and wellbeing is so much more than physical health. It is also the social and emotional wellbeing we experience in our lives. In a city that enjoys incredible diversity, Council must be mindful of the very different needs across our population as we strive to build health equity for all.

Council plays an important frontline role in protecting public health and preventing disease, illness, injury, disability or premature death. Equally important is our role in fostering community cohesion and ensuring that those who experience marginalisation and disadvantage are included and supported.

When we consulted on this plan, our community told us what contributed to their overall health and wellbeing. They recognised that health and wellbeing isn't just about physical conditions, but is also influenced by a range of factors, such as social connection, safety and fair and inclusive communities. They also acknowledged the impact of the built environment on health and wellbeing and the ways it can enhance active transport options, provide places for people to get together as neighbours and sustain us through clean air, water and reduced pollution.

Health and wellbeing is a lens we must apply to everything we do and every decision we make. This plan has been informed by our community and clearly articulates our health priorities for the next four years. I am confident that together, we can work to improve health and wellbeing outcomes for everyone in our city.

Cr Kim Le Cerf Mayor

1. EXECUTIVE SUMMARY

Darebin City Council (Council) is required to develop a Municipal Public Health and Wellbeing Plan every four years under the Victorian Public Health and Wellbeing Act 2008.

The Plan must protect public health and

prevent disease, illness, injury, disability or premature death; promote conditions in which people can be healthy, and reduce inequalities.

Darebin's Health and Wellbeing Plan 2017 - 2021, has been developed with the understanding that health and wellbeing is influenced by the social, economic, cultural, built and natural conditions in which we are born, grow, learn, live, work and age. These are known as social determinants that can either strengthen or weaken our health and wellbeing. This document sets out Council's health priorities for the next four years. It outlines what we will do to help achieve improved health and wellbeing outcomes so that residents can live rewarding, healthy and socially connected lives. An Annual Plan is also developed each financial year to provide specific outcomes for the 12 month period.

This plan is strongly linked to the 2017 - 2021 Council Plan, Goal 2: "We will improve the wellbeing of people in our community by providing opportunities for them to live their lives well" and Goal 5: "We will lead on equity and recognise our diverse community as our greatest asset for solving future challenges".

Our mission for Darebin's Health and Wellbeing Plan is *healthy, strong* and resilient people and connected communities, and strives for health equity for all. There are four overarching goals to reach this mission.

Goal 1: Create equitable, healthy and sustainable neighbourhoods

Goal 2: Create lifelong learning, educational and employment opportunities for all Darebin people

Goal 3: Improve the emotional and social wellbeing of all Darebin people

> **Goal 4:** Improve the physical health of all Darebin people

Our work towards these goals will be developed, implemented and evaluated with strong engagement, partnerships and collaboration including within Council, with organisational stakeholders and with Darebin citizens and communities. This includes a commitment to health equity and inclusion, applying the Darebin Council's Equity and Inclusion Framework to our work.

2. RECOGNISING ABORIGINAL PEOPLE

An integral part of responding to the entrenched health inequalities experienced by Aboriginal people across Australia is to start by acknowledging Aboriginal people as the first peoples of this country, while further recognising the long term effects that colonisation along with a history of poorly implemented policies from past governments has had upon the health and wellbeing of this nation of first Australians.

Aboriginal health issues vary across urban, rural and remote environments, yet overall Aboriginal health standards still remain below acceptable standards experienced by non-Aboriginal Australians. Through this Plan, Darebin City Council (Council) has a commitment to close the health gap between non-Aboriginal and Aboriginal people living in our municipality.

This Health and Wellbeing Plan is aligned with the Aboriginal concept of holistic health and wellbeing and is a valuable platform for nurturing the health and wellbeing of the Darebin Aboriginal community. Council further acknowledges and recognises an essential part of

Aboriginal people's health and wellbeing is self-determination and that Aboriginal health in Aboriginal hands is recognises the aspirations of our Aboriginal community to take control of their own health and wellbeing.

Council is privileged to work alongside an extensive network of Aboriginal community controlled organisations across Darebin, including those dedicated to advocacy, social justice, education and youth, as well as health and wellbeing. We acknowledge the remarkable ongoing efforts of these organisations in addressing health inequity with a variety of programs that increase the health and wellbeing of Aboriginal people.



3. OUR PLANNING MODEL AND FRAMEWORKS FOR IMPROVING HEALTH AND WELLBEING

The planning and development of this Health and Wellbeing Plan is strongly linked to key strategic documents, including:

- Council Plan 2017-2021, which articulates the vision, mission and goals for the four-year Council term.
- The Municipal Strategic Statement (MSS), which sets the future direction for Council's decision making and land use planning. It provides the strategic justification for the detailed controls contained within the planning scheme.
- Equity and Inclusion Framework and associated Equity, Inclusion and Wellbeing Audit Tool is a human rights based approach and is designed to provide an equity lens over all Council plans and strategies with a focus on creating a fairer, equitable and inclusive place for residents to live.

Council has a whole-of-Council investment in health and wellbeing. This is evident in its many strategic documents that aim to address the social determinants of health. The table below, shows a range strategies, programs and services delivered by Council to create a health Darebin Community.

Whole of council investment in health and wellbeing

Healthy Darebin Community

Health and Environmental Service **Economic Cultural Plans** Social **Land Use Provision Strategies** Wellbeing **Strategies** Arts and culture Workforce Homelessness Climate **Aged Services** Open Space Preventable Emergency plan participation chronic disease Plan Children and Diversity Leisure and Family Services Mental health Community Recreation Social Support Adaption to **Grants Program** climate change Maternal and Family violence Equity Child Health Community Increased Libraries **Human Rights** environmental safety sustainability Community Life long Food security **Facilities** learning Neighbourhood Regulation and liveability Enforcement Alcohol and gambling

AND COMING TO A COUNTRY WHERE I DON'T KNOW ANYONE, DON'T UNDERSTAND HOW THINGS ARE, I HAVE COME TO VALUE THE IMPORTANCE OF EMOTIONAL WELLBEING. I HAVE LEARNT THE IMPORTANCE OF EMOTIONAL AND SOCIAL CONNECTIONS FOR ME AND FOR MY FAMILY (COMMUNITY LEARNING SKILLS, RESERVOIR, FEMALE PARTICIPANT, 14 MARCH 2017).

Five frameworks have been used to develop our Health and Wellbeing Plan, including:

- Social Determinants of Health
- Environments for Health
- Health Equity
- Place-based approaches
- Health in All Policies

Integrating these guidance measures together ensures that health equity is strived for, and that the goals of the Health and Wellbeing Plan for the City of Darebin align with those for the current Darebin City Council Plan and Victorian Health and Wellbeing Plan.

The social determinants of health are those conditions, relationships and environments in which all of us are born. live, grow, learn, work and age. They represent the day-to-day conditions and opportunities in our lives. They can create and strengthen our health and wellbeing or make us unwell. Addressing social determinants of health is important as many factors contributing to poor health and wellbeing are not directly related to the health sector, with many differences in the health and wellbeing of the community related to economic, social, political, cultural, built and natural factors. This approach addresses the idea that people have different capacities for action depending on their environment as environments differ in the resources they provide for individuals.

By including place-based approaches, Council aims to improve health and wellbeing by addressing issues as they are experienced within geographic spaces, such as neighbourhoods or public places. through collaboration with stakeholders. This allows for the improvement of daily experiences shaped by the locations we reside, work and play in. It increases social networks and community connections to improve child development and family function, and reduces inequity between and within communities. This is a key approach for the Victorian Government. to improve health through the collective work of individuals and organisations, as well as local planning, decision-making and accountability for health. A placebased approach is particularly important for neighbourhoods that experience relatively greater levels of socio-economic disadvantage.

The Victorian Royal Commission into Family Violence recommendation 94: states that councils "report on the measures they propose to take to reduce family violence and respond to the needs of victims" in preparing municipal public health and wellbeing plans (MPHWPs). The measures referred to may include strategies and/or actions councils propose to take. This new requirement is aimed at increasing the focus on family violence prevention and response at a local level. Council has a long standing commitment to preventing violence against women and is heartened by this requirement.

4. COMMUNITY ENGAGEMENT AND PARTNERSHIPS

Community Engagement

Community participation and engagement are essential to health and wellbeing. Council's Community Engagement Framework includes three approaches - consultation, deliberation and collaboration, and all three have were utilised in the development of our Health and Wellbeing Plan.

In the development of this plan, Council engaged with over 200 people, in a range of settings. Almost 100 people responded online and over 100 people connected with us in person. Our consultation included:

- Online feedback through Council's Your Say website
- Joint Council Advisory Committee
- Community events including the Darebin Kite and Community Festival
- Council's Immunisation services
- Met with community groups including playgroups, youth programs and seniors groups
- A range of Council's Committees, Reference Groups, and Networks
- Consultation with local primary and secondary schools

Key priorities arising from community engagement in the development of this Plan are:

- Health and wellbeing is not just about physical conditions, it includes social connection, safety and fair and inclusive communities
- Building relationships and social connections between people that share common life experiences; intergenerational and, intercultural relationships; and relationships in people's
- Affirming self-respect and mutual respect, and addressing discrimination;
- Mental health promotion for our emotional and social wellbeing especially young people;
- The impact of the built environment and how it affects people's health and wellbeing including active transport, creating local place for people of all age can gather, children can enjoy and neighbours can meet locally with clean air, water, streets and reduced pollution

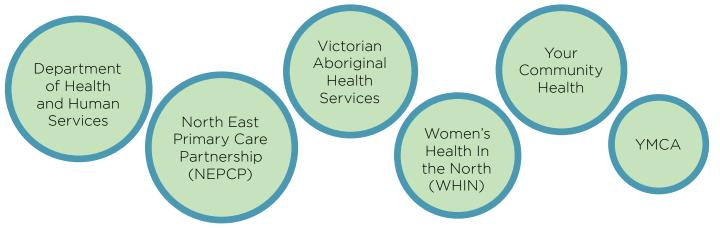


4. COMMUNITY ENGAGEMENT AND PARTNERSHIPS (CONTINUED)

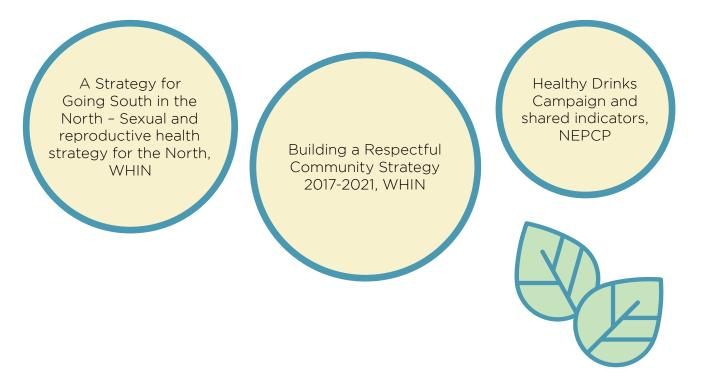
Partnerships

Addressing the determinants of health requires strong and supportive collaboration and partnership. Council is one of many local organisations addressing the social determinants of health and recognises that our partners are also working to improve health issues such as smoking cessation, oral health (particularly for the early years) and the sexual and reproductive health of our young people, among other issues. We will work in collaboration with many key organisations and community groups to strengthen the health and wellbeing of Darebin people. Partnership is the basis for enacting, learning, monitoring and ongoing development of Darebin's Health and Wellbeing Plan.

An important role of Darebin's partners is their membership and contribution to the Darebin Health Reference Group. The Reference Group meets every 6 months and provides leadership, expertise and oversees the development, implementation and review of the Health and Wellbeing Plan. The organisational partners in the Reference Group are:



Within these partnerships, Council is a partner to a number of key strategies, including:



5. MONITORING AND EVALUATION

The Health and Wellbeing Plan has been built on the experiences and learnings from the ongoing work by Council, partners and communities in addressing health and wellbeing determinants. The complexities of addressing and changing social determinants of health require not only partnerships in the planning and implementation of the Plan, but also, in monitoring and evaluating both the processes and the impacts of our work together.

In Section 7, before presenting objectives and strategies for each of the goals, key Darebin indicators have been presented to provide evidence of the Darebin Context. Most of these indicators come from research from various State government departments and other non-government institutions to help local governments strengthen their planning based on evidence. In some cases, Darebin's own research has provided some local evidence.

Most of these indicators have been useful for planning purposes and can be used for monitoring and evaluation purposes – but not in a direct line of cause and effect. Council's efforts through the Plan are only one part in the process of addressing social determinants of health which are affected and being tackled by multiple actions on multiple fronts. Most of the strategies and the processes towards strengthening Darebin's health and wellbeing are complex, multidimensional and non-linear.

The outcomes we have developed and included according to each objective and strategies are both process and intermediate outcomes. Process outcomes reflect the quality of the strategy implementation. Intermediate outcomes are the changes along the complex path for reaching our objectives.

One of the important contributions of this Plan will be to carry out our own research to better understand local health inequities and their impact on the lives of people. We know from our work and Victorian wide research that parts of Darebin experience greater social and economic disadvantages. While Victorian based research has been able to analyse health and wellbeing indicators directly with social and economic disadvantage and social exclusion this has not been directly possible within Darebin.

As part of our monitoring and evaluation, this Plan will include an annual action plan, detailing strategy to include its own actions, specific targets and performance indicators. This will be reported against annually.

6. A SNAPSHOT OF DAREBIN'S HEALTH AND WELLBEING

Darebin is home to people of diverse races, ethnicities, faiths and beliefs, abilities, talents and aspirations, sexualities, sex and gender identities, age, occupations, income and lifestyles. This richness of diversity is one of our greatest strengths and assets.

The demographic developments and changes detailed below are both strengths and challenges to Darebin's health and wellbeing. See appendix 1 for more detailed data and references.

Key demographic information for Darebin

Darebin has a population of 154,144 people

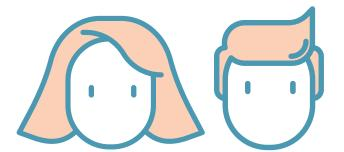
It is projected to increase by another

40,000

people to reach

192,142

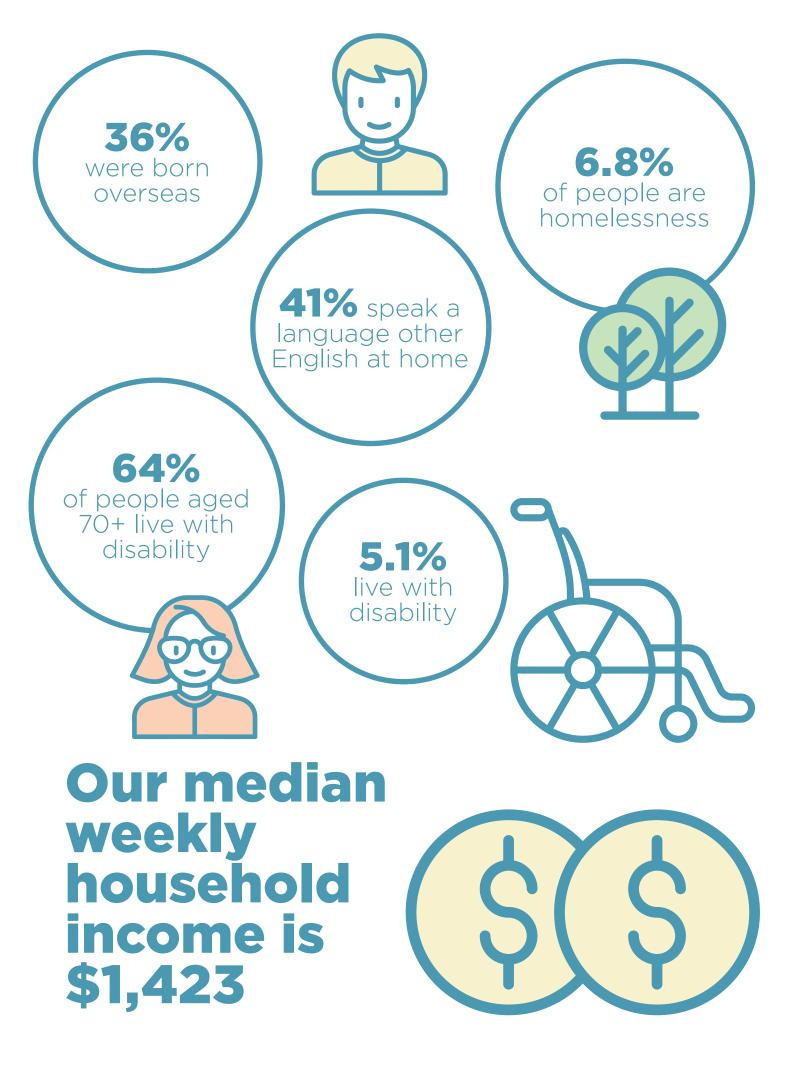
residents by at least 2031



51.7% are female 48.3% are male

1110 Aboriginal and Torres Strait Islanders live in Darebin, making up 9% of the total population.





Our health and wellbeing

The Darebin Wellbeing score is 75.6. This is a subjective measure of an individual's quality of life. It is a measure of life satisfaction and includes consideration of standard of living, health, achievements, community connection and safety.

Risk factors to health and wellbeing

5.8%
of households in
Darebin reported
running out of food
and not having
enough money to
buy more

31.2%
of people agreed
that "getting drunk
every now and
then is ok"

are current smokers. The rate is higher in Preston East (30.1%) and Reservoir East (22.4%)

\$683
in electronic
gaming machine
losses, per
person each
year

Education



59.1%
of people in
Darebin completed
compulsory
education (year 12
or equivalent)

9.7%
of students in
Year 9 did not
meet or exceed the
benchmark of
reading

45.6% of people 20-24 years old attend university or other tertiary institution

Healthy eating and active living

of adults consume sugar-sweetened soft drinks daily. The rate is higher in Preston East (19.4%).



of people sit more than 7 hours each day



Mental health

14.4% of adolescents experience the highest level of psychological distress 20.4%
of adults
experienced high
and very high levels
of psychological
distress

33.1%
of adolescents
reported not
having a trusted
adult in their
life

Overall satisfaction in life 7.6 on a scale of 10

Community safety and violence against women

family violence incidents each week

Perceptions of safety in the public areas are lower in East Preston and East Reservoir

Low gender equality score



Economic and employment characteristics

19.4% of households earn less than \$650 per week and 21% earn more than \$2,500 per week

Northland Activity Area (32.9%), Oakhill (26.6%) and Reservoir Cheddar Road (23.8%) earn less than \$650 per week

26.5% of people aged 20-24 years access youth allowance

6.3% of people 15 years and above are unemployed

13.7% of renters are in rental stress **5.7%** of Darebin mortgage holders are in mortgage stress

85% of sole renters aged 65+ living in rent-related financial stress

7. OUR FOUR GOALS - INDICATORS, STRATEGIES, OUTCOMES AND ACTIONS

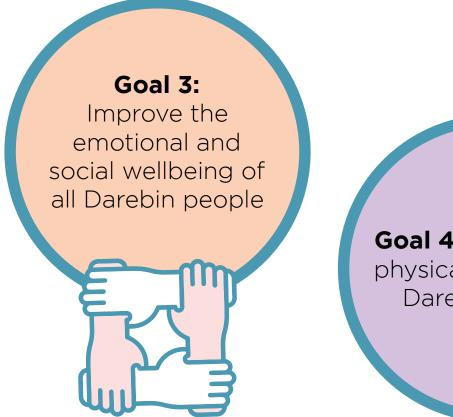
Our mission for Darebin's Health and Wellbeing Plan is *healthy, strong and resilient people and connected communities*, and strives for health equity for all. There are four overarching goals to reach this mission:




These goals encapsulate some of the overarching determinants of health affecting the lives of people in Darebin. Each of the goals has objectives and strategies. Through the following objectives Council believes it can contribute meaningfully and strategically to improving health outcomes for Darebin communities.

While the Plan does not address all the determinants influencing the health and wellbeing of Darebin people, many which fall outside Council's role and capacity, this four year Plan will set a strong basis for the ongoing work of Council.

Our objectives will be measured through the life of this Plan and aim to be fulfilled by 2021. This Plan will include an annual action plan, detailing strategies, specific targets and performance indicators. This will be updated annually.



Create equitable, healthy and sustainable neighbourhoods



Our health and wellbeing are directly affected by the built and natural environments of the City of Darebin as a whole and in our local neighbourhoods. Equitable, accessible and sustainable city design, land use mix, service provision, infrastructure development and transport underpin healthy neighbourhoods.

Neighbourhood safety and security are important determinants of our health and wellbeing. When individuals feel safe within their communities, they are more likely to connect with friends, engage with other community members, and experience greater levels of trust and social connection.

A more collaborative and integrated approach to all our planning is needed in response to our changing demographics in Darebin as well as expanding evidence about the impact of the built environment on people's health and wellbeing necessitates. Guided by the Environments for Health Framework, this goal addresses issues that fall within the requirement of having safe and accessible neighbourhoods and living sustainably. This goal aims to improve the health of people who live, work and play in Darebin through personal, social and environment actions. By Providing places and spaces for people to connect with others, join in a groups and be engaged in community activities. Council can improve the health and wellbeing of people who live, work and plan in Darebin.


Darebin Indicators

The rate of homelessness in Darebin is 6.8% which is higher than the state average at 4.0%.

It is likely that there are 500 people in Darebin who are homeless on any given night.

In 2008,
of people said that they live in a
pleasant environment that is well
planned, with nice streets and open
spaces. This is significantly lower than
the Victorian average which was 81.3%.
In the same survey, 89.9% said that
Darebin had good facilities and services
like shops, childcare, schools, libraries.
This is significantly higher than the
Victorian average which was 79.3%.





47%

of Darebin residents visit green spaces at least once a week compared to the 52.7% Melbourne metro average.

Darebin has a total of licensed Electronic Gaming Machines (EGMS), which is lower than the Melbourne Metro average. Darebin is ranked 19 in Victoria in losses per adult in 2017/18 to EGMs. This figure is \$683 and is higher than the Melbourne Metro average of \$553.

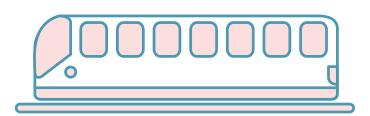


Transport

The percentage of journeys to work by public transport is among the highest in the state. In Darebin

21.4%

use public transport, while 55.4% use a private vehicle, compared with Greater Melbourne, 13.8% and 66.1% respectively.





Between 2006 and 2011, there were significant changes in modes of commuting including increases in travel by train and bicycle and a decrease in travel by car, although in this case with the increase in the numbers of people working this still means an increase in the number of people commuting by private car.

24.5%

of Darebin females and

16.7%

of males experienced transport limitations in 2011.


20.4%

of Darebin females and

16.8%


males used public transport to go to work. Compared to 12.9% and 11% for Metro Melbourne (2006).


Perceptions of safety



Residents of Darebin are increasingly feeling unsafe walking around the community both during the day and at night. Between 2012 and 2015 the percentage of Darebin adults who felt safe walking alone during the day decreased by 4.5% to 91.4%; and during the night decreased by 9.1% to 51.8%. A similar 4.2% decrease to 92.4% during the day and 13.5% decrease during the night was seen in the Melbourne metro area.

Perceptions of safety were found to be much lower in Reservoir East. Perceptions of those feeling safe walking alone during the day was 88.2% and at 36.5% at night.






Darebin undertakes its own community safety perceptions data collection. The most recent perceptions of safety results showed that 97% of respondents felt safe in the public areas of the City of Darebin during the day. More than 72% felt safe at night.

One sixth of respondents felt unsafe in the public areas of the City of Darebin at night.

Objectives	Strategies	Outcomes by 2021	
1.1 Establish health and wellbeing considerations for the planning and design of Darebin's built and natural environment	Health and wellbeing principles are embedded in all strategic planning and urban design policies	Health and wellbeing considerations are an integral part of all Darebin planning decisions, including universal access, safety and provision of spaces for social connections Council's integrated planning reflects	
	Investigate restricted land use that has a detrimental impact on health and wellbeing outcomes, including electronic gaming machines, fast food, brothels and liquor outlets		
	Ensure the Victorian Charter for Human Rights is reflected in all of Council's strategic and social planning	commitments under Child Friendly Cities, Age Friendly Cities, Healthy Cities and welcoming cities	
1.2 Create and maintain neighbourhoods that support safe and accessible open space	Advocate for diverse transport options and services in communities with limited public transport infrastructures, especially in the neighbourhoods where there is significant social and economic disadvantage	Increase in perceptions of safety across Darebin, both during the day and at night by 5% Increased alternative and sustainable transport choices to services, commercial, educational,	
	Strengthen partnerships with schools, neighbourhood houses, community groups and local residents in order to maintain parks and facilities	services and other activity centres Improved and increased open space in Darebin	
	Support and advocate for the delivery of safe open spaces where local people are actively involved in the development processes and which allow people to gather, exercise, relax, play and interact in their local neighbourhood		

Create lifelong learning, educational and employment opportunities for all Darebin people



Education is a key determinant of health and is associated with improved life chances, including employment and better earnings; better health and improved life satisfaction; and raised levels of civic and social engagement.

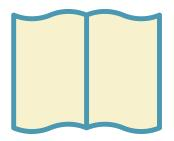
There is clear evidence about how significant the early years are in our lives for healthy cognitive, emotional, physical and psycho-social development. Early years learning centres, and primary and secondary schools are important settings to support the wellbeing of children, young people and their families. They are where essential early interventions occur across the continuum. These early interventions can include successful and positive transitions; active engagement by families in the learning experience of their children; specialised wellbeing and learning support to children across all

ages at risk of disengaging; and wholeof-school approaches to creating a safe, inclusive and discrimination-free environment for all children.

Disengagement from formal education for some children begins very early and is often reinforced along their journey through primary and secondary education. Positive experiences during school years is also a key determinant of whether young people go on to further education and training. Early intervention continues to be important in supporting early school leavers in their successful transition pathways both to employment and further education. Lifelong learning opportunities continue to have positive employment outcomes as well as important emotional and social wellbeing outcomes throughout all ages, including as they grow older.

Darebin Indicators

Education





Kindergarten participation is **lower** than the state measure, at 94%.

The percentage of people 19 years old having completed

year 12 is among the highest in the state.







Rate of students in years 3, 5, 7 and 9 who **did not meet or exceed** the benchmarks for literacy is higher than (10.4%) than metro Melbourne (6.2%).



9.7% of students in Year 9 did not meet or exceed the benchmark of reading comparing with 7.2% in metro Melbourne.

59.1% of people in Darebin completed compulsory education

(year 12 or equivalent) and is similar to metro Melbourne (59.4%). However, the percentage of people who live in the areas of Reservoir Cheddar (54.7%), Reservoir Oakhill 54.1%), Northland Activity Area (49.6%) and Merrilands (44.8%) were lower than Darebin average.

Employment

67,997

The size of the City of Darebin's labour force in 2011 was 67,997 persons, of which 22,690 were employed part-time and 39,656 were full time workers. There was a higher proportion of unemployed people in Darebin compared to Greater Melbourne. Overall, 93.8% of the labour force was employed.

93.8%



63,809 people living in the City of Darebin in 2011 were employed, of which 62% worked full-time and 36% part-time.


Darebin experiences a high unemployment rate, 6.3% comparing with Melbourne Metro average is 5.8%.

Reservoir East is among all the highest unemployment at the rate 8.1% followed by Preston and Reservoir West at 6.7%.



Objectives	Strategies	Outcomes	
2.1 To facilitate improved access and opportunities to employment pathways for disadvantaged adults and young people	Strengthen outreach, relationships and supports to ensure employment pathways are increased in neighbourhoods that experience economic and social disadvantage	Five annual youth employment pathways programs delivered to provide employment opportunities to young people	
	Facilitate partnerships with youth organisations and Darebin businesses to provide employment pathways	Increase in number of people, especially women and young people from long-term unemployed families to	
	Strengthen, collaborate and advocate with Darebin's partners in their ongoing effort to provide accessible adult education and employment skills	gain important skills and confidence to work. Two annual initiatives for coaching/mentoring and training opportunities for long-term unemployed people especially, women and young people	
2.2 To facilitate equitable lifelong learning opportunities for disadvantaged adults, young people and children	Develop lifelong learning opportunities in partnership with local residents in priority communities which experience poorer health outcomes	Three whole-of- Council partnerships developed with secondary schools annually which include programs in response to key health and wellbeing priorities for young people Two initiatives annually to increase learning opportunities and health literacy in East Preston and East Reservoir	
	Support and advocated for ongoing improvements to the experiences of children and their families who experience educational disadvantage in their transition from early years services to primary schools to secondary schools		
	Support young people who are disengaged from education and training to make enduring connection with their schools, have appropriate learning opportunities, and wellbeing as part of early intervention		

Improve the emotional and social wellbeing of all Darebin people



In addressing emotional wellbeing, Council aims to promote freedom from discrimination, violence and building stronger social connections and participation within our community. Emotional wellbeing refers to our psychological strengths, our feelings of confidence, self-esteem, and control over the decisions in our lives, and our feelings of being valued and recognised for who we are.

Emotional isolation, or loneliness, is ranked as high as smoking as a risk factor for mortality. Whether loneliness is understood as an interior, subjective experience or as a failure of social networks, it has direct consequences on our physical health. A partial list of the physical diseases linked with loneliness includes Alzheimer's, obesity, diabetes, high blood pressure and heart disease.

Social wellbeing refers to our positive. reciprocating and respectful relationships with others both at personal and social levels, and includes our relationships with families, friends, peers, and our broader social networks in our local neighbourhoods, schools, work, or online. It also refers to access to and involvement in groups, organisations, services and programs - whether promoted by government, civil society or privately where we can be supported and have meaningful participation and contributions. As one example, the relationship between volunteering and health is well-established, in which volunteering can alleviate depression. increase satisfaction with life, lower the frequency of hospitalisation and boost a person's capacity to cope with illness.

Violence against women has significant consequences on the health and wellbeing of women and children, with severe and persistent effects on physical and mental health and enormous costs in terms of premature death and disability. All forms of violence against women potentially reinforce a range of other known determinants of overall health problems. These include poor physical and mental health, gender inequity, social isolation, and economic disadvantage.

Discrimination has direct and indirect negative consequences on the health and wellbeing of people and communities. The evidence points to the strong link between depression and discrimination for those who experience discrimination and also includes direct physical health consequences, such as heart disease, weight problems and diabetes.

Darebin indicators

Community participation and connection

73.1%

of Darebin residents said that people are willing to help each other and 60.5% said Darebin was a close-knit neighbourhood. A significantly smaller proportion of residents agreed that people in their neighbourhood can be trusted (67.2%), compared to the Melbourne Metro average of 71% who agreed.



The volunteer rate is lower in Darebin (22.6) than metro Melbourne (31.6).





The percentages of people who are members of a sports group and who attended a community event are among the lowest in the state. For example, adults who participated in citizen engagement activities rate is lower than (42.6%) than Metro Melbourne (48.7%).

On average, 31.7 incidents of family violence were reported to police every week in 2015-16.

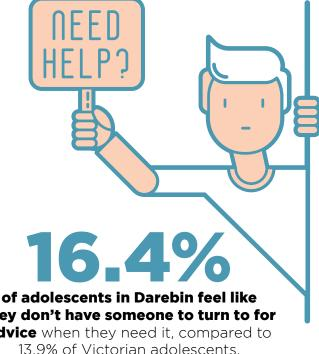


The total number of incidents reported was 1.646. This is a rate of 1071.9 per 100,000 population, compared to 1285.2 per 100,000 for Victoria. Of these incidents, 70% of victimised women are aged between 15 and 44 years.

Darebin has a lower gender equality score (29) than Victorian average (35.7).

Mental wellbeing

The latest (2015) Darebin Wellbeing score is 75.6%, 0.5% lower than 2012. This is a subjective measure of an individual's quality of life. It is measure of deep and enduring sense of satisfaction and includes consideration of standard of living, health, achievements, community connection and safety.



they don't have someone to turn to for advice when they need it, compared to

22% of Darebin adolescents were not satisfied with their quality of life

A high percentage of Darebin adolescents live with an eating disorder 14.4% compared to the Metro average of 5.4%.

Objectives	Strategies	Outcomes by 2021	
3.1 To strengthen community connectedness across our neighbourhoods	Provide community connections through the arts, physical activity, early years, schools, neighbourhood community activities, events, information and communication technology, and volunteering	Increasing inclusive attitudes and respect for people of all age groups and cultures Baseline data / benchmark for youth resilience	
	Maintain Council's roles in effectively supporting the work of agencies and organisations serving high needs residents	Improved mental health and self esteem for Darebin's young people	
	Collaborate with community agencies and schools on effective campaigns to promote the mental health and wellbeing of young people		
3.2 To promote freedom from discrimination and violence	Work in collaboration with identified local communities and settings who experience social and economic disadvantage	At least 2 new place- based community initiatives implemented annually that promote	
	Work in partnership with key stakeholders, agencies and community to address and respond to family violence and to prevent violence against women	interculturalism and address racism East Reservoir Neighbours for Change and East Preston Community Action Group advocate for local priorities and	
	Provide place-based community development in neighbourhoods that experience social and economic disadvantage in ways that respond to exclusion and discrimination, for priority populations:	actions One new community- based preventing violence against women initiative implemented annually Ongoing measures in	
	Aboriginal peopleasylum seekersnewly-arriving womenMuslim womenLGBTIQ people	annual community surveys about people's awareness regarding health and wellbeing consequences of discrimination	

Improve the physical health of all Darebin people



The initiatives under this goal will help to reduce burden of chronic disease by identifying and addressing some of the key risk factors which lead to physical illnesses and public health emergencies.

Physical health addresses the requirements to achieve improved physical health and wellbeing outcomes including protecting and avoiding risk behaviours, promoting active lifestyles, and increasing access to affordable and healthy food and health services for people at all stages of life. Access to resources to aid in avoiding risk

behaviours, maintaining an active lifestyle, as well as health literacy, and knowledge and understanding of the relationship between risk behaviours, diet and physical wellbeing reinforce the holistic approach to maintain good health.

Access to affordable food is integral to experiencing positive health and wellbeing outcomes. At the most basic level, food is a necessity and a human right. Due to health inequalities some groups are at greatest risk of food insecurity.

Darebin Indicators

Access to affordable and healthy food



5.8% of households in Darebin reported running out of food and not having enough money to buy more, with this occurring from once every month to once a year.


9.6% of Darebin residents reported worrying about running out of food

without having money to buy more at least once in the past 12 months.



and not having enough money to buy more once or twice a month.

12.8% of Darebin residents eat take-away meals/snacks at least three times a week than the metro Melbourne average (11.2%).





FOOD VOUCHER

In Darebin groups at greater risk of food insecurity include, low income households including sole person, sole parent (of which 82.4% are women), and student households, people with low proficiency in English, particularly newly arrived migrants and refugees, people from an Aboriginal and Torres Strait Islander background, households in the Northern suburbs of Darebin, frail older adults or people with a mental illness or disability who require support for meals, people in housing stress or homeless, women experiencing or at risk of experiencing family violence.



Australian adults are recommended to consume two serves of fruit and five serves of vegetables each day for good nutrition. In Darebin, 49.6% of residents don't meet their requirements for fruit, meeting 1.6 serves and 92.8% don't meet their requirements for vegetables with the average consumption being just 2.2 serves a day.



Darebin residents have higher rates of daily soft-drink consumption (11.8%) compared to the metro Melbourne average of 10.3%.

Active living and participation

In Darebin adults spent average 5 hours and 7 minutes sitting

on a usual day compare with average Victoria sitting 4 hours 29 minutes.



Adults in Darebin have high rate of inactive behaviour than state average. High rate of both male (56.8%) and female (60.7%) in Darebin who do not meet physical activity guideline compare with state average 52.0% for men and 56.1% for women.



Darebin's Household survey (2014) found that 81.1%) of respondents engaged in physical exercise at least once or twice a week, with more than half of the respondents engaging in physical activity at least three times a week.

Compared to all Victorians, a similar proportion of Darebin residents engaged in no physical activity during the week (18.8%, Victoria 18.9%).

A similar proportion of Darebin residents engaged in physical activity four or more days per week compared with the Victorian estimate (40.1%, Victoria 41.3%). The three most popular non-organised physical activities in Darebin were walking (53.3%), cycling (19.8%), and jogging or running (14.5%).



Alcohol and Tobacco

37.1%

of adults are at risk of alcohol related injury, drinking more than four standard drinks on any day. 12.1% of Darebin residents over 18 years are current smokers and is par with Metro average of 12.4%. This

is a significant decrease from 2012, where Darebin had a significantly higher proportion of current smokers than the Victorian average, with 21.9% compared to the State estimate which was 15.7%.

66₅5% of Darebin support smoking

of Darebin support smoking ban in outside dining area



14.2 % of Darebin young people between the ages of 15 - 17 had smoked in the past 30 days. The Victorian average was 12.9%.



Objectives	Strategies	Outcomes by 2021	
4.1 Increase access to affordable and healthy food	Provide ongoing advocacy to all tiers of government to increase emergency relief and material aid across Darebin	15% increase in the number of businesses and community food enterprises donating surplus food	
	Support and promote initiatives that contribute to access to affordable food and healthy eating	Council to support two organisations / services each year to develop and adopt food and nutrition guidelines Healthy Drinks Campaign shared indicators data collected annually	
	Work with local partners to promote healthy eating and oral health across the life stages with Maternal and		
	Child Health, Early Years, schools and the Healthy Ageing Program		
4.2 Increase participation rates in sport and physical activity	Reduce barriers to participation in priority populations: • Newly arrived communities	20% increase in Council supported sport or physical activity initiatives	
	Older adultsAboriginal community	15% increase in female membership in organised sport	
	People living with a disabilityWomen and girlsLGBTIQ people	30% of organised sport participants are women or girls	
	• NDIS clients	facility audits are undertaken to	
	Partner with key stakeholders, agencies and networks to promote opportunities for increased physical activities	analyse and make recommendations on improvements that will increase participation of priority groups	
	Continue to invest in improving infrastructure that will increase participation in sport and physical activity	Increase participation year on year to Council supported leisure facilities	
4.3 Reduce the impact and harm of alcohol and tobacco	In partnership with community organisations, support and promote initiatives that contribute to increased awareness of alcohol Decrease the Darebin smoking rate to 10% (currently 12.1%) Health literacy resou		
	In partnership with community organisations, support and promote initiatives that contribute to increased awareness of tobacco	developed with community organisations	
	Investigate smoke free zones within the municipality		

8. APPENDICES

Appendix 1: Darebin's Health and Wellbeing - data and indicators

The information and indicators presented throughout the Plan come from the following key sources:

- 2011 and 2016 (where available) Census of Population and Housing conducted by the Australian Bureau of Statistics.
- VicHealth Indicators Survey 2012 and 2015
- Victorian Public Health Survey 2011- 2012
- Department of Health and Human Services 2013
- Victorian Crime Statistics Agency 2016
- Community Indicators Victoria (CIV): from their own earlier research; and data from various sources including earlier work from Department of Planning and Community Development and Victoria Police
- Department of Education and Early Childhood Development
- Darebin City Council's own research and findings including, Darebin Leisure Strategy Consultation, Darebin Healthy and Active Ageing Consultation, Darebin Racism Inquiry, Darebin Public Education Inquiry, Darebin City Council Household Survey 2014, Reservoir East and Preston East Health and Wellbeing Survey 2015, Darebin City Council Plan consultation

Culturally and linguistically diverse

- 48,842 people living in the City of Darebin were born overseas and 25% arrived in Australia within the last 5 years as immigrants and as refugees.
- 26% of people are born in non-English speaking countries and have come to Australia from over 140 countries.
- 56% of the population speak a language other than English at home. These are a total of 138 languages.
- Darebin has a larger percentage of people speaking each of the following languages at home Italian, Greek, and Arabic, compared to Greater Melbourne. However, the largest changes in the spoken languages of the population between 2011 and 2016 included decreases in the numbers of people who spoke Italian and Greek and almost corresponding increases in people who spoke Mandarin.
- 7.8 % of the population, more than 10,000 are 'not proficient in English' and experience language barriers. This is higher than the Great Melbourne average which was 5.6%.
- The most significant changes in the proficiency in English of the population between 2011 and 2016 was in the significant increases in those who speak only English (56.3%).
- The majority of people born in a non-English speaking country live in the north of the municipality in Reservoir, Kingsbury and Bundoora areas.

8. APPENDICES (CONTINUED)

People with disabilities and carers

- More than 25,000 residents or 21 per cent of the population have a disability of some kind, including physical, psychological, intellectual and or learning disabilities. Of all the people living with a disability, 29% have a profound or severe degree of restriction, 49% are estimated to require assistance with accommodation and support, and 32 % are estimated to require assistance with transport.
- 8,774 people or 6.0% of the population in the City of Darebin in 2016, reported needing help in their day-to-day lives due to disability. Overall, 6.0% of the population reported needing assistance with core activities, compared with 4.9% for Greater Melbourne.
- There are more than 13,600 carers who provide unpaid assistance to a person with disability, long term illness or old age. This is an increase of more than 1226 people between 2011 and 2016.

Our households

- In 2016 there were 58,417 households living in Darebin.
- In 2016, almost 27% of households were couples with children. This is lower than the greater Melbourne percentage which is 34%. 22% (12, 124) were couples without children.
- Almost 10% were single parent families with children.
- 26.5% (over 14,000 households) were people living on their own. This is significantly higher than the greater Melbourne average which is 22.3%.
- The most significant household changes between 2006 and 2011 were increases in couples with children (+1,112), couples without children (+1,036), group household (+568) and lone person (+389).
- For couples with children, almost two-thirds, 8688 couples had young children under 15 of age, whereas for 5355 single parent households, almost two-thirds had children older than 15 years.
- Of couples without children, close to a half were young couples.
- 631 couples reported living in a same-sex relationship, 415 in a lesbian relationship and 216 in a gay relationship, although it is clear that there is underreporting of same-sex relationships.
- Of people living on their own, they were more or less equally distributed between young, middle aged and older people.
- The total number of households in City of Darebin increased by 4,209 between 2011 and 2016.

Our homes

- Overall, 28.7% of the population owned their dwelling; 26.0% were purchasing, and 36.3% were renting, compared with 29.0%, 34.3% and 28.8% respectively for Greater Melbourne.
- In 2011 31.8% of people fully own their homes; almost 27% had a mortgage and are 33.9% are renting. We have higher percentages of people renting privately (28.6% compared to 23.1%) and living in social housing (4.7% compared to 2.9%) than greater Melbourne.
- In 2016, 13.7% of Darebin renters are in rental stress, paying more than 30% of their household income in rent.
 5.7% of Darebin mortgage holders are in mortgage stress, paying more than 30% of their income in mortgage repayments.

Our socio-economic status as individuals and as communities

- Our median weekly household income for Darebin has increased to \$\$1,423 (in 2011 this was \$1178).
- 13.9% of households earn less than \$650 per week.
- Analysis of household income levels in the City of Darebin in 2016 compared to Greater Melbourne shows that there was a smaller proportion of high income households (those earning \$2,500 per week or more) and a higher proportion of low income households (those earning less than \$650 per week). Overall, 21.1% of the households earned a high income and 19.3% were low income households, compared with 22.9% and 16.7% respectively for Greater Melbourne.
- In 2016, 13.7% of Darebin renters are in rental stress, paying more than 30% of their household income in rent.
 5.7% of Darebin mortgage holders are in mortgage stress, paying more than 30% of their income in mortgage repayments.



- While Darebin as whole is becoming less disadvantaged, at a suburb and neighbourhood level there is still significant disadvantage. Reservoir is among the 12% of most disadvantaged suburbs in Victoria, while Preston is among the 23% of most disadvantaged and Thornbury among the 48%. Even in Northcote which is ranked amongst 31% of least disadvantaged suburbs across Victoria, it is important to note specific areas within the suburb which experience higher rates of disadvantage.
- A symptom of "financial stress" is the inability to raise a moderate sum of money to deal with an emergency of the kind created by the need to pay an unexpected bill. In 2008 in Darebin 80.2% of people could raise \$2000 in two days in an emergency. This is significantly lower than the Victorian average which was 85.6%.

Our health and wellbeing

- The Darebin Wellbeing score is 75.6%, 0.5% lower than 2012. This is a subjective measure of an individual's quality of life. It is measure of deep and enduring sense of satisfaction and includes consideration of standard of living, health, achievements, community connection and safety. This decrease is consistent with the Melbourne metro average which also saw a decrease of 0.5% from 77.5% in 2012.
- Self-reported health is a good predictor of ill-health and other significant health behaviours. In 2014 Darebin 20.8% of people self-rated their health as fair or poor. This is higher and worse than the Victorian average of 15.9%. In 2010 this Darebin indicator from the same survey was 21.2%.
- In 2014 Darebin males reporting of fair or poor health status was 21.3%. This is significantly higher than the Victorian average of 16.2%. Also in 2014 Darebin females reporting fair or poor health status was 20.6%. This is consistent with the Victorian average of 15.6%.

Arabic

لقد وضع مجلس مدينة داريبين خطة الصحة والرفاه 2017 - 2021، وهي تهدف إلى تحسين صحة ورفاهية جميع سكان داريبين. وهذه وثيقة موجزة لخطة الرفاهية. وللاطلاع على الوثيقة الكاملة، يرجى زيارة الموقع الإلكتروني التالي www.darebin.vic.gov.au/healthandwellbeing

Chinese

戴瑞宾市议会制订了《2017 - 2021年身心健康计划》(Health and Wellbeing Plan 2017 - 2021),该计划旨在提高戴瑞宾市全体居民的身心健康水平。本文档是该身心健康计划的摘要。查看全文,请访问www.darebin.vic.gov.au/healthandwellbeing

Greek

Ο Δήμος Darebin έχει ετοιμάσει ένα Σχέδιο Υγείας και Ευημερίας για το 2017 - 2021, που αποσκοπεί στη βελτίωση της υγείας και της ευημερίας όλων των κατοίκων του Darebin. Η παρούσα είναι μια περίληψη του Σχεδίου Ευημερίας. Για να δείτε το πλήρες έγγραφο, επισκεφθείτε το www.darebin.vic.gov.au/healthandwellbeing

Hindi

डेयरबिन सिटी काउंसिल ने एक स्वास्थ्य और कल्याण योजना 2017 - 2021 (Health and Wellbeing Plan) बनाई है, जिसका उद्देश्य सभी डेयरबिन निवासियों के स्वास्थ्य और कल्याण को बेहतर बनाना है. यह कल्याण योजना का सारांश दस्तावेज़ है. पूर्ण दस्तावेज़ देखने के लिए, www.darebin.vic.gov.au/healthandwellbeing पर जाएँ.

Italian

Il Comune di Darebin City ha sviluppato un Piano per la salute e il benessere per il 2017 - 2021 che si prefigge di migliorare la salute e il benessere di tutti i residenti di Darebin. Questo è un documento riassuntivo del piano di benessere. Per accedere al documento intero, visitate il sito www.darebin.vic.gov.au/healthandwellbeing

Persian

شورای شهر داربین (Darebin City Council) یک برنامه سلامتی و تندرستی برای 2017 - 2021 تدارک دیده که هدف آن ارتقای سطح سلامتی و تندرستی اهالی داربین می باشد. این یک متن خلاصه از برنامه سلامتی و تندرستی است. برای مشاهده متن کامل به www.darebin.vic.gov.au/healthandwellbeing مراجعه بفرمائید.

Macedonian


Општината Даребин подготви план за здравје и благосостојба 2017 - 2021, кој има цел да го подобри здравјето и добросостојбата на сите жители на Даребин. Ова е само преглед на планот за добросостојба. За да пристапите до целиот план, посетете ја страницата www.darebin.vic.gov.au/healthandwellbeing

Somali

Golaha Degmada Darebin wuxuu sameeyey Qorshaha Caafimaadka Samaqabka ee 2017 ilaa 2021, kaas oo diirada saaraya wanaajinta caafimaadka iyo samaqabka dhamaan dadka degan Darebin. Kani waa dukuminti kooban oo qorshaha Samaqabka. Si aad u hesho dukuminti dhamaystiran booqo: www.darebin.vic.gov.au/healthandwellbeing

Vietnamese

Hội đồng Thành phố Darebin đã soạn thảo Kế hoạch Sức khỏe và An sinh (Health and Wellbeing Plan) 2017 - 2021, nhằm tăng cường sức khỏe và an sinh của toàn thể cư dân Darebin. Đây là bản tóm tắt Kế hoạch An sinh (Wellbeing Plan). Muốn có trọn tài liệu này, truy cập www.darebin.vic.gov.au/healthandwellbeing



CITY OF DAREBIN

274 Gower Street, Preston PO Box 91, Preston, Vic 3072 T 8470 8888 F 8470 8877 E mailbox@darebin.vic.gov.au darebin.vic.gov.au



National Relay Service

TTY dial 133 677 or Speak & Listen 1300 555 727 or relayservice.gov.au then enter 03 8470 8888



Speak your language

T 8470 8470

العربية Italiano 繁體中文 Македонски Еλληνικά Soomalii 탽む Tiếng Việt